## **ABBOTSFORD** SENIOR COMMUNITY PROFILE

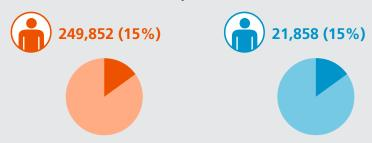




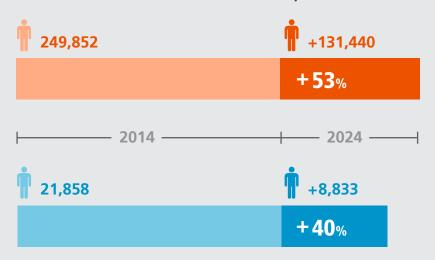


## **POPULATION STATISTICS<sup>1</sup>**

**SENIOR POPULATION, 2014** 



#### **INCREASE IN SENIOR POPULATION, 2014 TO 2024**



- 1. BC Stats, BC Ministry of Labour and Citizens' Services, P.E.O.P.L.E. 2013 projections
- 3. Statistics Canada National Household Survey, 2011, Low Income Measure-After Tax (LIM-AT)
- 4. Statistics Canada National Household Survey, Aboriginal Population Profile, 2011
- 5. Statistics Canada, Census 2011

NOTE: Seniors defined as those 65 and older

## **HOUSING & AFFORDABILITY**



**SENIORS LIVING ALONE, 2011<sup>2</sup>** 

**23**% **23**%



**LOW INCOME** SENIORS, 2011<sup>3</sup>

**14**% **12**%


### **MULTICULTURALISM STATISTICS**

PROPORTION OF ABORIGINAL POPULATION 65 YEARS AND OLDER, 20114





#### MOST COMMON LANGUAGES SPOKEN BY SENIORS, 20115



# **ABBOTSFORD** SENIOR COMMUNITY PROFILE







**†** FRASER HEALTH **†** ABBOTSFORD

## **HEALTHCARE UTILIZATION** & MORTALITY



SENIOR HOSPITALIZATION RATES PER 1,000 PERSONS, FY 2011-126







**SENIOR CANCER MORTALITY RATES** PER 10,000 PERSONS, 2007-20117







**SENIOR EMERGENCY ROOM (ER) UTILIZATION RATES PER** 1,000 PERSONS, FY 2012-138





People may repeatedly visit an ER more than once a year This may result in ER utilization rates greater than 1,000.

FY = Fiscal Year

#### **Data Sources**

6. CIHI Discharge Abstract Database, FY 2011-12. Includes patients hospitalized in non-Fraser Health hospitals

7. BC Cancer Agency 2011 Regional Cancer Report, 2007-2011

8. Fraser Health, Meditech, FY 2012-13. P.E.O.P.L.E 2012 projections. Includes patients seen in non-Fraser Health hospitals

9. 2013 Ministry of Health Chronic Disease registries, FY 2011-12

NOTE: Seniors defined as those 65 and older

