

A Moment to Reflect





Outline



- 1. Public Safety issues in Abbotsford
- 2. Local Crime Rates
- 3. Local Policing Levels
- Notable Workload and Staffing Issues
- 5. Police Board Budget Request

1. Public Safety In Abbotsford





Gang Violence in 2017



- Lower Mainland
 Gang Conflict
 (LMGC)
- 6 gang related homicides
- The Tension
 Continues (Shooting
 on October 27 Bradner
 and Townshipline)



Our Response to the Gang Violence in 2017 Project Decidium



- Working closely with CFSEU and other agencies
- Drug Unit Investigations are focused on LMGC
 *32 arrests for dealing in Fentanyl in Abbotsford YTD
- Gang Enforcement Team Strategies reaching out to Families with at Risk Youth and checking persons with no-go and curfew conditions

Long Term Response



The West Abbotsford Youth Action Group

- After School Programming
- > Parental Involvement
- Mentorship







Road Safety



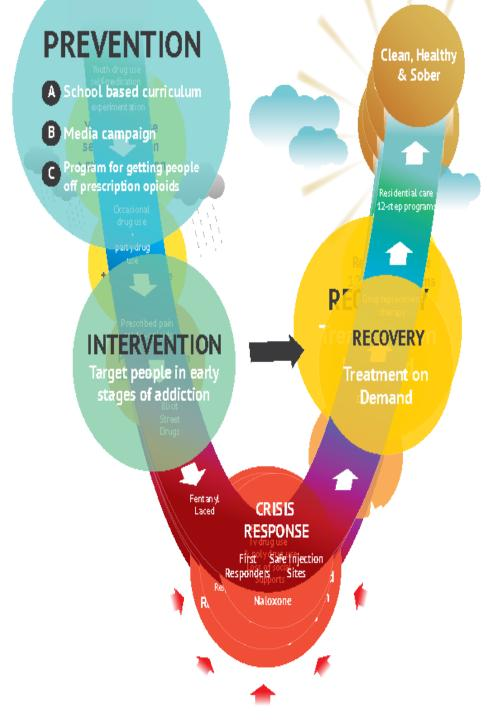


The Opioid Crisis




Over 40 Overdose Deaths So Far This Year in Abbotsford





The Opioid Crisis: The Case for Prevention



Property Crime










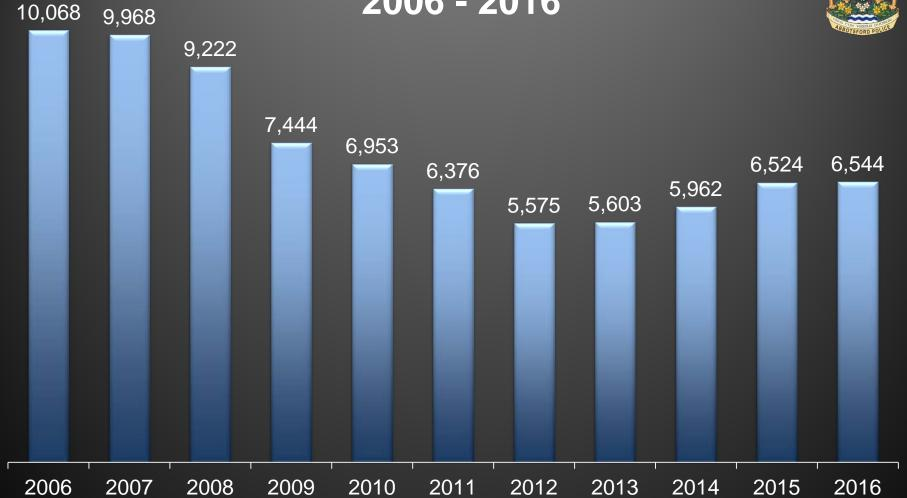
2. Local Crime Rates





Overall Crime Rate for Abbotsford 2006 - 2016

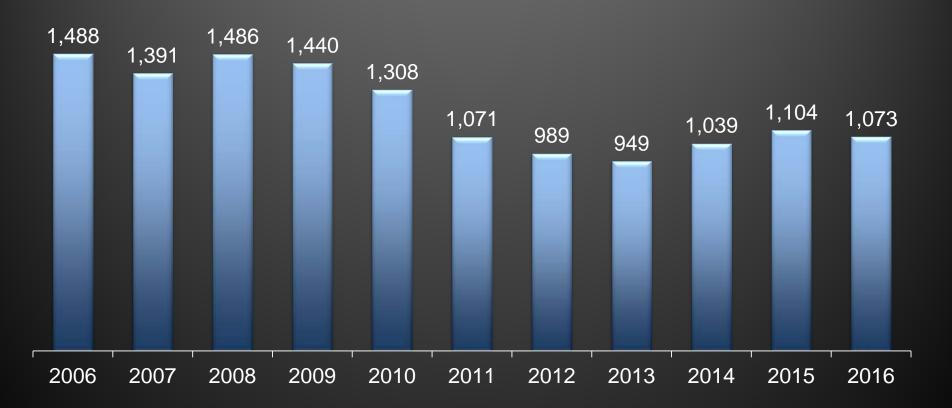




All Criminal Code Violations (including traffic) Rate per 100,000 population

Violent Crime Rate for Abbotsford 2006 - 2016

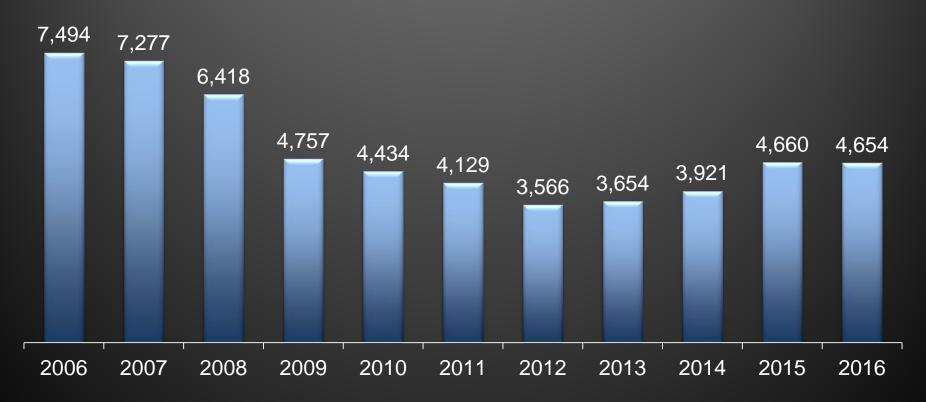




Violent Criminal Code violations Rate per 100,000 population

Property Crime Rate for Abbotsford 2007 - 2017

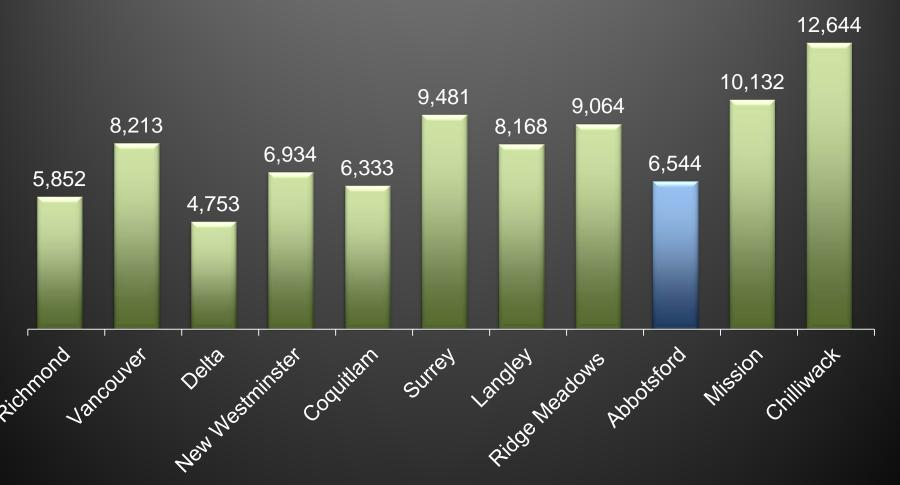




Property Crime violations Rate per 100,000 population

Crime Rate for 2016 per 100,000 population

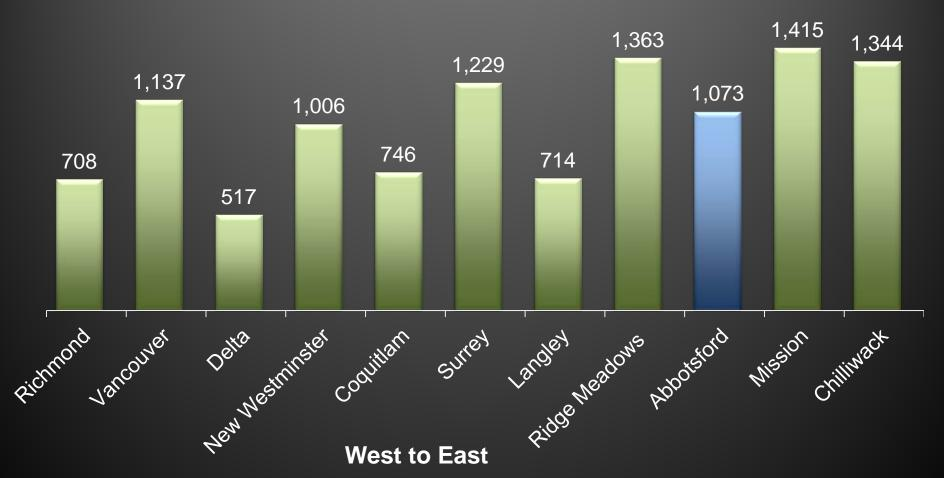




West to East

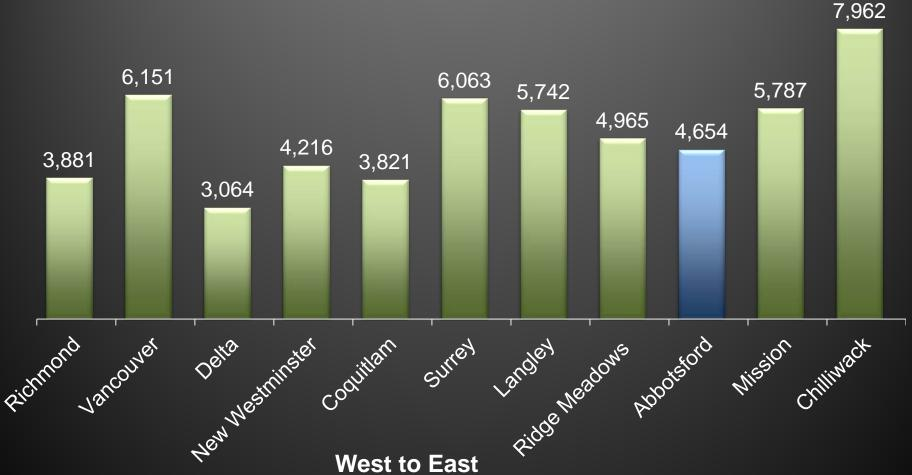
Violent Crime Rate for 2016 per 100,000 population





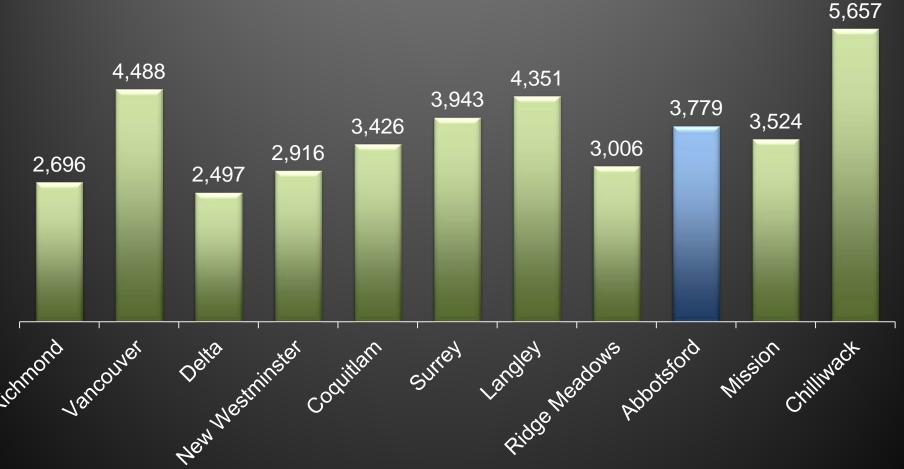
Property Crime Rate for 2016 per 100,000 population





YTD 2017 Property Crime Rate per 100,000 population



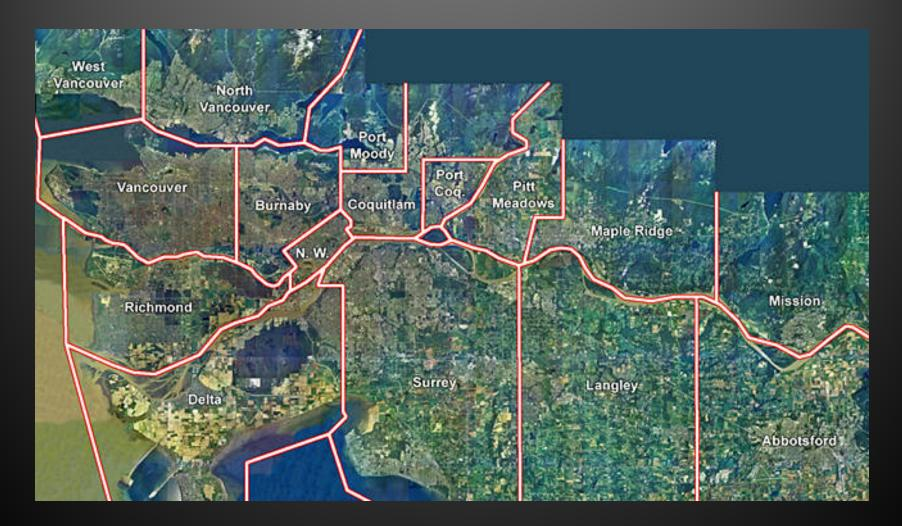


YTD Jan 1st - Sept 30th 2017

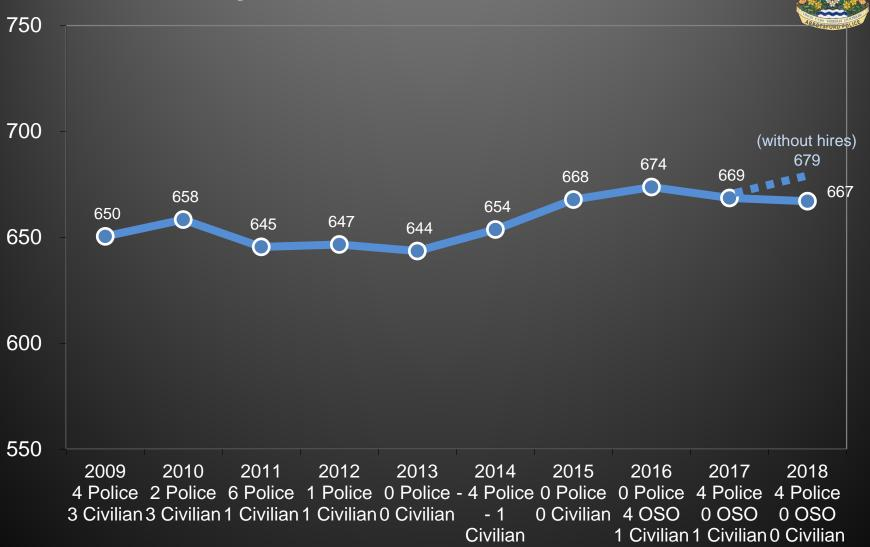
3. Local Policing Levels



22

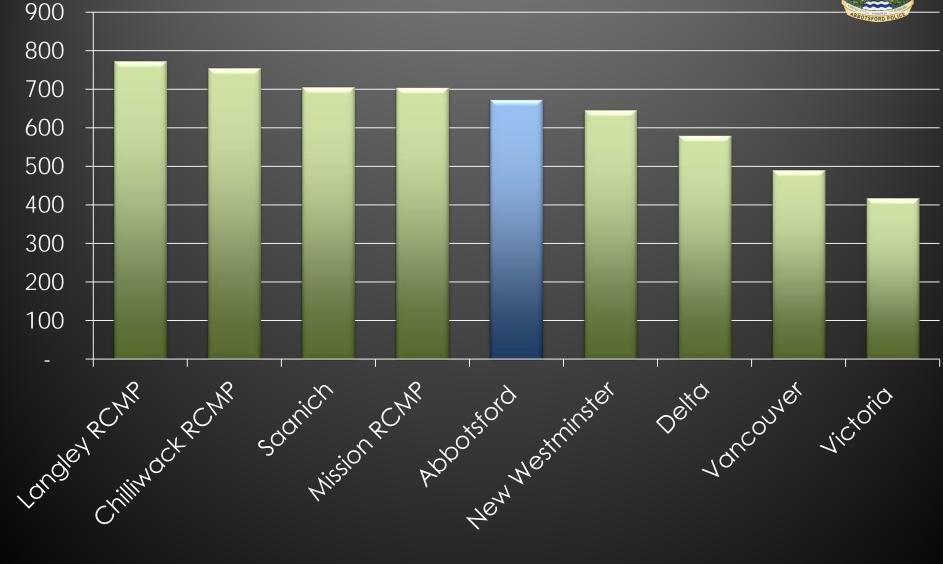


APD - Population to Police Ratio 2009 - 2018



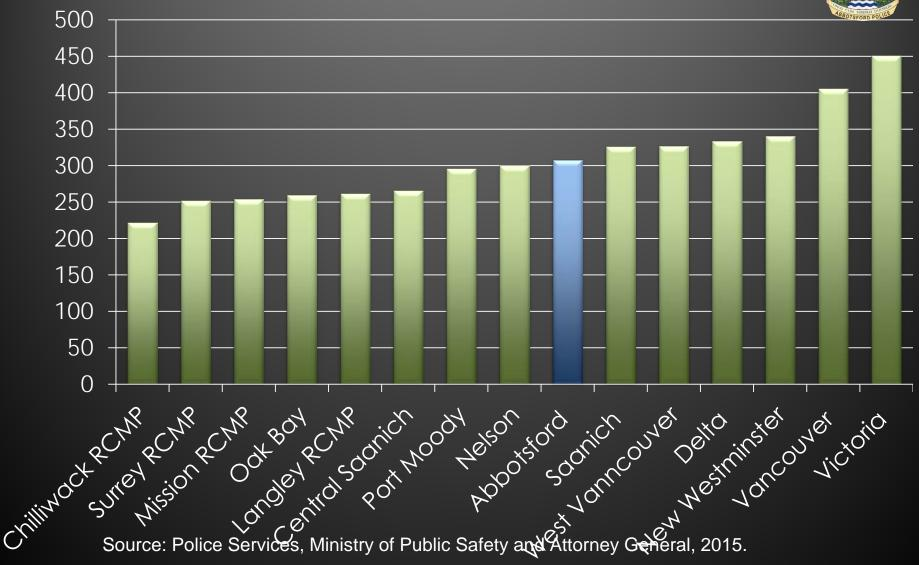
Agency Comparison - 2015 Population per Police Officer





Agency Comparison - 2015 Cost per Capita





4. Notable Staffing and Workload Issues





MISSION: TO MAKE ABBOTSFORD THE SAFEST CITY IN BC

Recruiting





2017 Staffing Changes

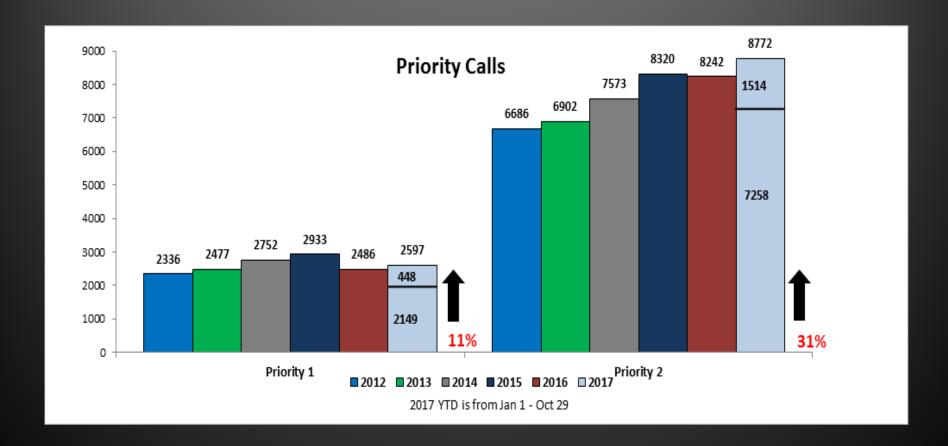


- Traffic 2 more in 2017 and 2 more January 2018
- ➤ ICE (Internet Child Exploitation) 1 more Detective
- Return to Work Coordinator

Note: Temporary Gang Enforcement Project during 2017 in response to gang violence

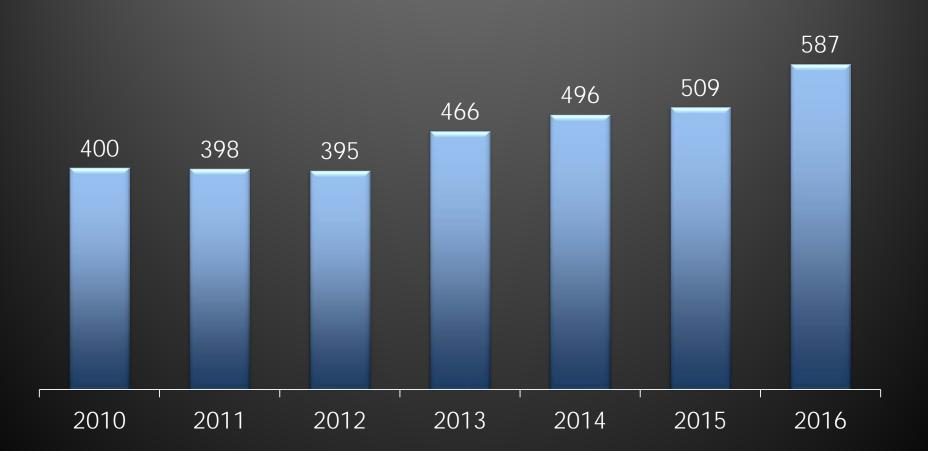


29



Missing Person Investigations for Abbotsford













2018 Budget Additional Request





4 Police Officers:

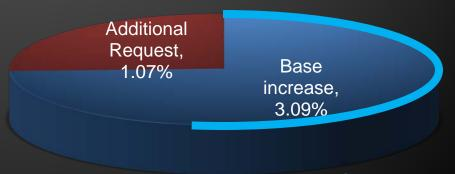
- 1 Sgt, 3 Constables
- Gang EnforcementUnit
 - Family intervention
 - Intel
 - Curfew checks
 - Youth intervention

2018 Budget Increase



- Drivers for base increase:
 - Salary (APU and Teamster Settlements – 70%)
 - Contract increases (13%)
 - Digital Evidence App (4%)
- 4 new positions (additional request)

Expenditure Increase



Salaries

MISSION: TO MAKE ABBOTSFORD THE SAFEST CITY IN BC

2018 Budget Increase



Gross expenditures

Less: E-Comm (offset by FVRD tax reduction)

Expenditure increase, net of FVRD offset (4.32%)

Less: taxes from growth

> APD budget increase (3.06%)

Approximate impact on tax notice

\$2.28 million

- <u>0.11 million</u>

2.17 million

- 0.71 million

\$1.46 million

1.06%

MISSION: TO MAKE ABBOTSFORD THE SAFEST CITY IN BC

E-Comm Transition





➤ Increase in APD Budget: \$110,000

Decrease in FVRD Levy: \$147,000

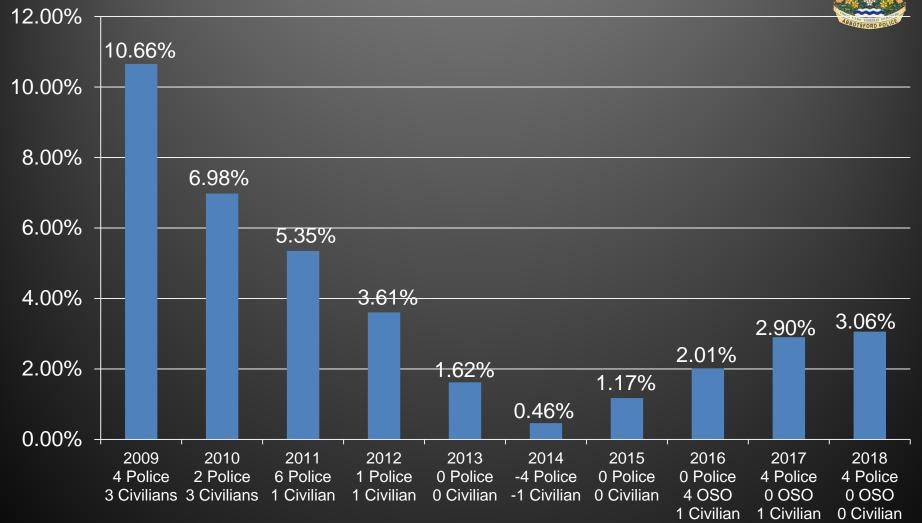
➤ Net Reduction: \$37,000

MISSION: TO MAKE ABBOTSFORD THE SAFEST CITY IN BC

APD % Tax Increase



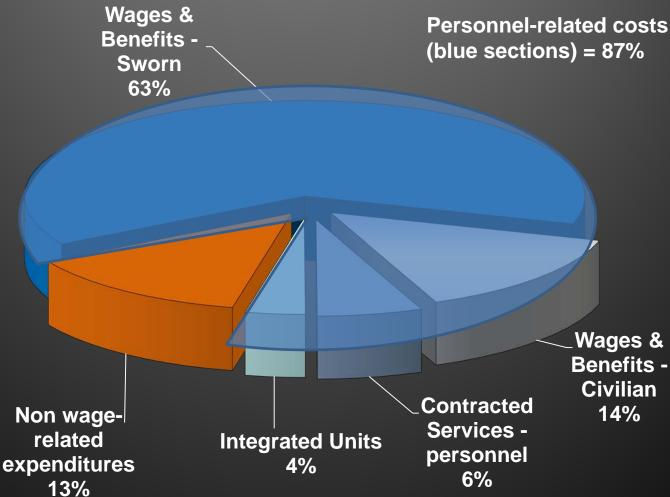
36



Operating Budget 2018



37







- Gang Violence and Gang Prevention
- Property Crime
- Fentanyl
- Response to Homelessness
- > Traffic Safety
- Staffing and Member Wellness