HOMELESS IN THE FRASER VALLEY

the continuing challenge















Addressing Homelessness Issues in the FVRD

Homelessness is not just a Metro Vancouver issue.

- The FVRD has been involved in addressing affordable housing and homelessness in the region through research, data and several housing forums.
- The FVRD has contributed funding to the last three homelessness counts.
- FVRD's collaboration with the Mennonite Central Committee (MCC) has produced research, reports and inventories that have supported affordable housing and homelessness initiatives throughout the Region.





2014 FVRD Homelessness Count

- Purpose was to determine whether homelessness is increasing or decreasing in the Region.
- Teams of volunteers conducted a formal count of homeless people in the FVRD on March 11 and 12.
- Survey coordinated with similar process taking place at the same time in the Metro Vancouver region
- Is a "snapshot" of homelessness throughout the Fraser Valley, from Boston Bar to Abbotsford, and west through the Lower Mainland to Bowen Island.
- A similar survey in 2011 found 345 people in Fraser Valley living homeless.





2014 FVRD Homelessness Count Abbotsford

 The count could not have been accomplished without community partners and volunteers.

Partners

- Funding: Fraser Valley Regional District
- Abbotsford Community partners: The 5

 and 2 Ministries; The Salvation Army;
 Abbotsford Community Services
 (Foodbank); Cyrus Centre; Women's
 Resource Society of the Fraser Valley; and United Way



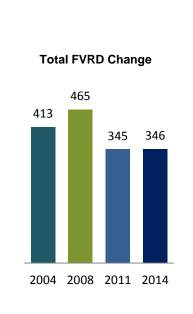
Approximately 20 individual volunteers also aided in the count.

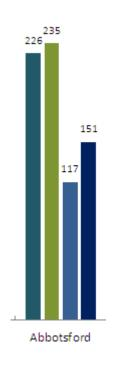
2014 FVRD Homelessness Count

Preliminary Totals

FVRD Homeless Count Number surveyed 2004 to 2014

- Total number of homeless persons in Region remained flat from 2011in the FVRD.
- In Abbotsford, the 2014 total is still well below the high of 235 homeless people counted in 2008.
- Abbotsford has seen the greatest increase within the FVRD since 2011 (29%).

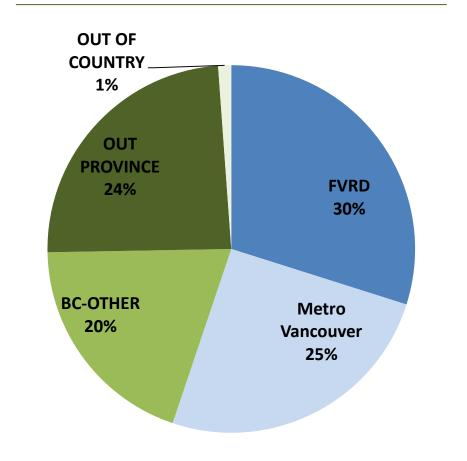




2014 Abbotsford Homelessness Count Preliminary Totals

 Consistent with 2011 count the majority of homeless persons (70%) have come to the FVRD from elsewhere.

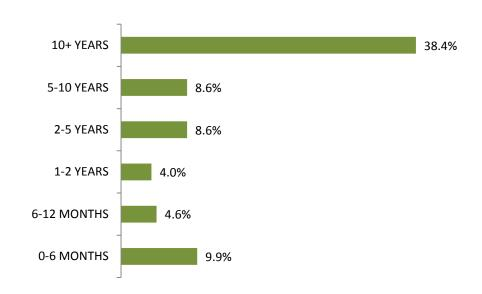
2014 - Previous Community



2014 Abbotsford Homelessness Count Preliminary Totals

- Nearly 40% of homeless individuals in Abbotsford have lived here for over 10 years.
- Only 1 in 10 people who are homeless in Abbotsford have lived here for less than 6 months

Length of Residency in Current City



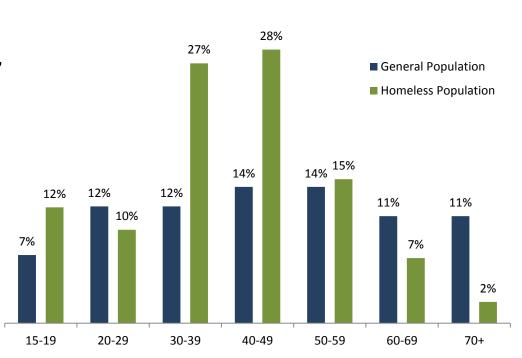
2014 Abbotsford Homelessness Count

Preliminary Totals

 Disproportionate numbers of homeless persons are in the 15-19, 30-39, and 40-49, age cohorts.

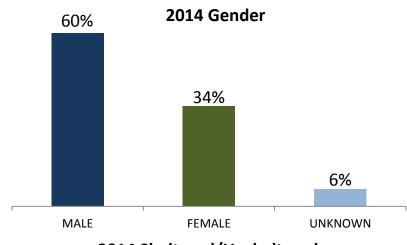
 Youth homelessness, for those between the ages of 15-19, is a continuing concern.

Age Distribution

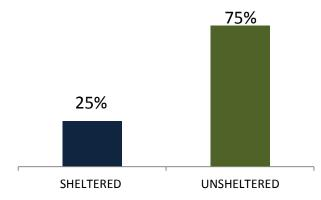


2014 Abbotsford Homelessness Count Preliminary Totals

- More men than women are homeless.
- The general population has 50-50 gender split.
- Most people are living unsheltered.
- Sheltered: emergency shelter (youth and general) & transition house
- Unsheltered: outside, car/camper and couch surfing







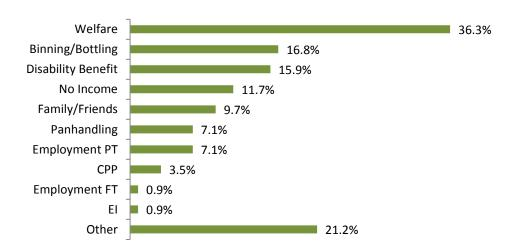
2014 Abbotsford Homelessness Count

Preliminary Totals

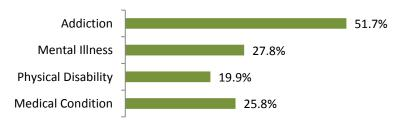
- A significant proportion of homeless persons are on welfare.
- Just under 12% report no income and 9.7% rely on family and friends for assistance.

 Of those with health issues, many reported having multiple conditions.

2014 Source of Income



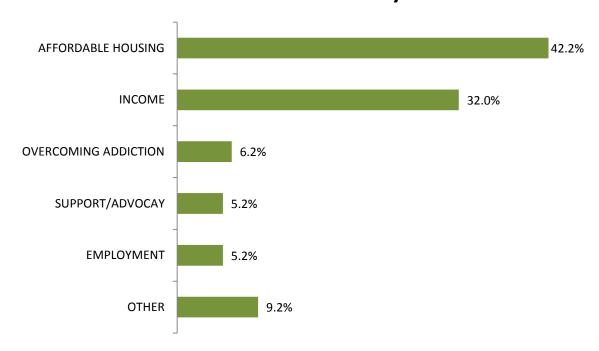
2014 State of Health



2014 Abbotsford Homelessness Count Preliminary Totals

 Majority of homeless persons view the lack of affordable housing as a barrier to becoming permanently housed.

What one thing would help end Homelessness for you?



2014 FVRD Homelessness CountNext Steps

- More detailed analysis of survey data
- Full Report later this year
- Review/identify funding gaps and opportunities
- Separate Project: Social Housing Inventory update
 - updating 2009 inventories for each community.

HOMELESS IN THE FRASER VALLEY

the continuing challenge













